

Technical Support Guide



vI.0 Audio Architect Panels Appear Small

8-Jun-22

Question:

HiQnet Audio Architect control panels appear very small on a high-resolution display. How can the size be increased?

Answer:

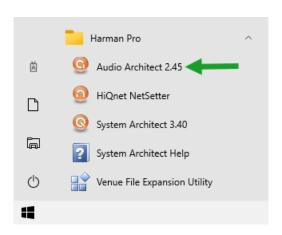
Adjust the high DPI settings in the Properties of the Audio Architect shortcut.

Locate the Audio Architect shortcut

Close Audio Architect if it is running.

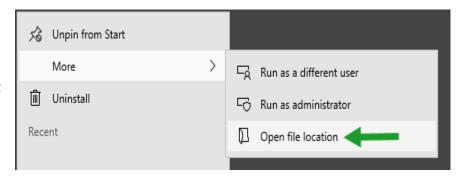
Open the Windows Start bar or press the Windows key on the keyboard.

Navigate to folder: Harman Pro



Open the shortcut folder

Right-click the shortcut and select: More / Open File Location.

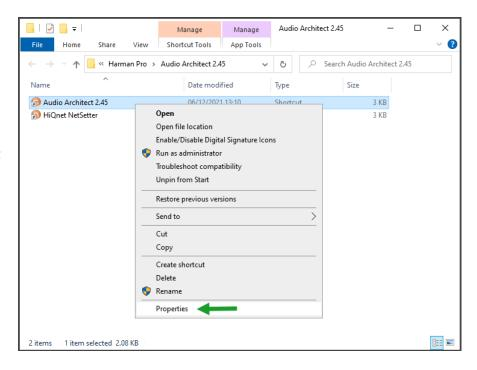


Audio Architect Panels Appear Small



Open Shortcut Properties

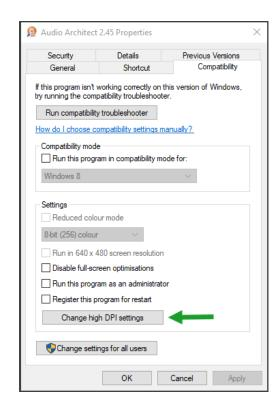
Right-click the shortcut and select: Properties.



Open high DPI Settings

Navigate to the Compatibility tab.

Click: Change high DPI settings



Audio Architect Panels Appear Small

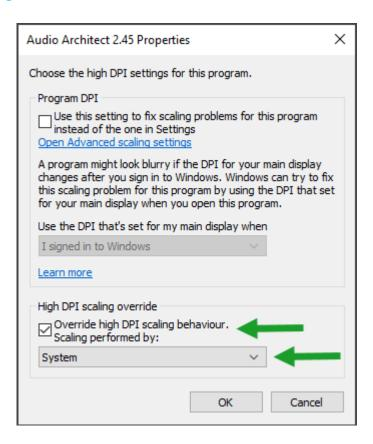


Adjust the Scaling Override Settings

Tick: Override high DPI scaling behavior

Select: System

Click: OK



About HARMAN Professional Solutions

HARMAN Professional Solutions is the world's largest professional audio, video, lighting, and control products and systems company. Our brands comprise AKG Acoustics®, AMX®, BSS Audio®, Crown International®, dbx Professional®, DigiTech®, JBL Professional®, Lexicon Pro®, Martin®, and Soundcraft®. These best-in-class products are designed, manufactured and delivered to a variety of customers in markets including tour, cinema and retail as well as corporate, government, education, large venue and hospitality. For scalable, high-impact communication and entertainment systems, HARMAN Professional Solutions is your single point of contact. www.harman.com















