

Technical Support Guide



PA2 – Manage Tunings

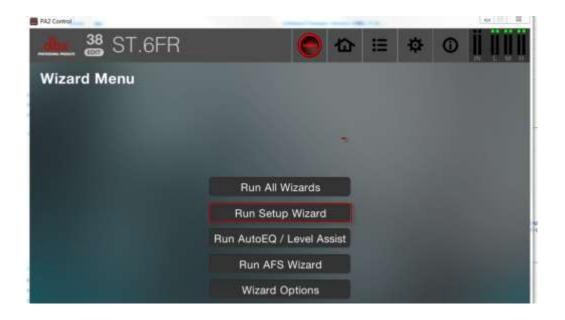
26-Aug-20

Manage the Tunings in Your PA2:

When new speaker tunings become available for the DriveRack PA2, you can access the updates over the cloud within the PA2 Control App. <u>Install the Application</u> if you have not already.

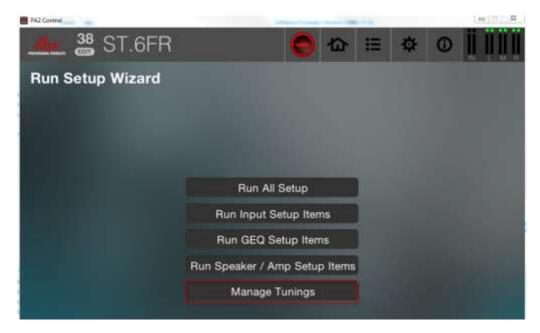
Procedure:

I. Click the WIZARD button on the top of the PA2 Control App

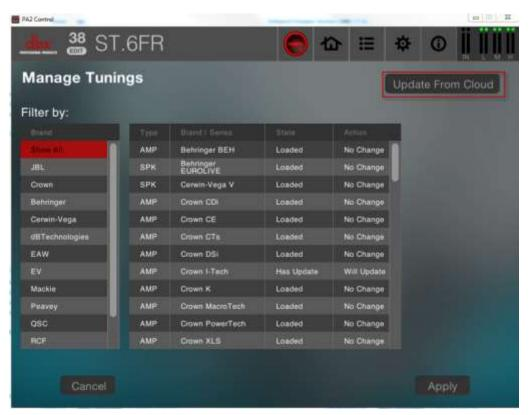




2. Select 'MANAGE TUNINGS'



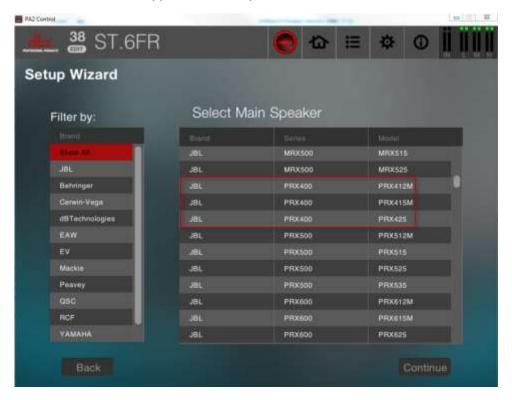
3. With an Internet Connection Made, select UPDATE FROM CLOUD and APPLY.





The JBL PRX400 is currently the only added Main Speaker selection.

Once added, the PRX400 Series will now appear in the drop list.



Note:

Be sure to perform this same procedure to look for newly added speakers.

About HARMAN Professional Solutions

HARMAN Professional Solutions is the world's largest professional audio, video, lighting, and control products and systems company. Our brands comprise AKG Acoustics®, AMX®, BSS Audio®, Crown International®, dbx Professional®, DigiTech®, JBL Professional®, Lexicon Pro®, Martin®, Soundcraft® and Studer®. These best-in-class products are designed, manufactured and delivered to a variety of customers in markets including tour, cinema and retail as well as corporate, government, education, large venue and hospitality. For scalable, high-impact communication and entertainment systems, HARMAN Professional Solutions is your single point of contact. www.harmanpro.com





















